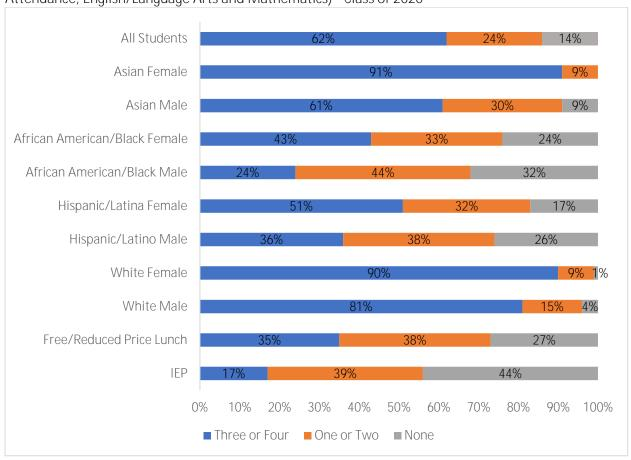
2019-20 Annual Achievement Report

EVANSTON TOWNSHIP HIGH SCHOOL

Student Data and Analysis

District Goals 2017-2022

Chart 1: Percent of Cohort Meeting or Exceeding IL ESSA College Readiness Benchmarks (GPA, Attendance, English/Language Arts and Mathematics) - Class of 2020



or or

	_	
	_	

Chart 6: Four-Year and Five-Year Graduation Rates by Cohort All Students

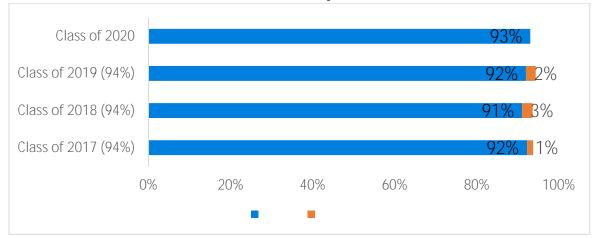


Chart 7: Four-Year and Five-Year Graduation Rates by Cohort Race/Ethnicity

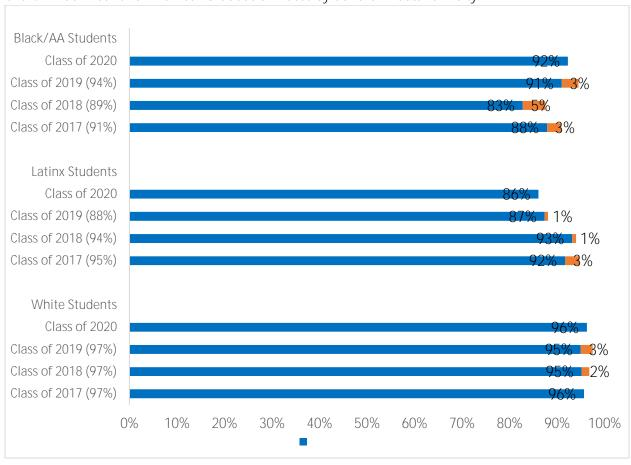


Chart 8: Four-Year and Five-Year Graduation Rates by Cohort Free/Reduced Price Lunch, IEP, and EL

T	able B1: Percent of Cohort Meeting College Readiness SAT Benchmarks in Mathematics	